

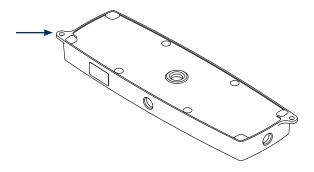
1809DC Surface Mount PoE LED Fixture (Power Over Ethernet)

Part Number: 11809DC7728



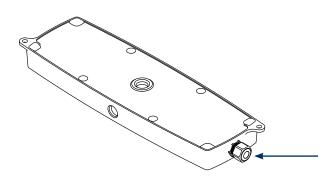
STEP 1

Mount housing to ceiling or wall (hardware not included)



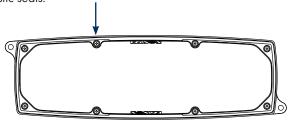
STEP 2

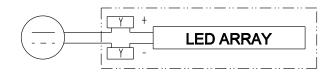
Use cord grip and feed DC supply through provided openings. Seal all unused openings with silicone to prevent mositure from leaking into fixture.



STEP 3

Attach heatsink assembly to housing with provided screws and plastic seals.





	DC Supply	
Part No.	mA	W
11809DC7728	770	28

